VAISALA

GMW90 Series Carbon Dioxide, Temperature, and Humidity Transmitters for Demand Controlled Ventilation Applications



GMW90 Series Carbon Dioxide, Temperature and Humidity Transmitters for HVAC are available with either a display opening or a solid front. An optional traffic light indication can also be selected.

The Vaisala GMW90 Series CARBOCAP® Carbon Dioxide, Temperature, and Humidity Transmitters are based on new measurement technology for improved reliability and stability. With the new technology the transmitter's inspection interval is extended to five years.

Designed for demand controlled ventilation, these transmitters measure carbon dioxide and temperature, with the option for humidity measurements. The instruments come with a calibration certificate that meets traceability and compliance requirements.

Reliability from Unique Measurement Technology

The GMW90 Series Transmitters use advanced Micro-Electro-Mechanical System (MEMS) technology for measuring carbon dioxide. The CARBOCAP® carbon dioxide sensor's continuous reference measurement enables reliable and accurate readings and outstanding long-term stability also in buildings with round-the-clock occupancy.

The new generation CARBOCAP® sensor no longer uses an incandescent light bulb, which limits sensor lifetime. This unique sensor consumes very little power compared to other sensors on the market. As a result, instrument self-heating is low and humidity and temperature can be measured correctly.

Convenient Installation

GMW90 Series Transmitters have been designed for quick and easy installation and maintenance. Every model includes a display for easy startup and convenient maintenance. To protect the sensor from dust and dirt during construction and installation, the units can be cabled with back-plate only. Electronics can be snapped on later at an appropriate phase in the construction project. Dip switches make it quick and easy to configure the transmitters.

Easy Calibration

Regular instrument maintenance guarantees a long product lifetime. Calibration is easiest done with the

Features/Benefits

- Measured parameters: carbon dioxide, temperature, and humidity (optional)
- Superior long-term stability with the next generation Vaisala CARBOCAP® sensor
- Accurate temperature and humidity measurements in a three-parameter instrument due to the low-power microglow infrared source
- Quick and easy installation and maintenance
- Calibrated, user-exchangeable modules for carbon dioxide, temperature and humidity
- 3-point traceable CO₂ calibration (certification included)
- Both analog and digital communication (BACnet/Modbus)



Make the transmitter blend into your interior design with the optional decorative cover.

exchangeable measurement modules. Sensor traceability and measurement quality is easily maintained by snapping on a new module calibrated at Vaisala factory. The instrument can also be calibrated using a hand-held meter or reference gas $\rm CO_2$ bottle. The service interfaces are easy to reach by simply sliding the cover down. The closed cover keeps the measurement environment stable during calibration and ensures a top-quality final result.

Technical Data

M	odels	
_		_

GMW93	CO ₂ +T	3-wire, voltage output
GMW93D	CO ₂ +T	3-wire, voltage output with display
GMW94	CO ₂ +T	3-wire, current output
GMW94D	CO ₂ +T	3-wire, current output with display
GMW93R	CO ₂ +T+RH	3-wire, voltage output
GMW93RD	CO ₂ +T+RH	3-wire, voltage output with display
GMW93RA	CO ₂ +T+RH	3-wire, voltage output with display and CO ₂
	2	indicator LEDs
GMW94R	CO ₂ +T+RH	3-wire, current output
GMW94RD	CO ₂ +T+RH	3-wire, current output with display
GMW95	CO ₂ +T	Digital (BACnet/Modbus) model
GMW95D	CO ₂ +T D	Digital (BACnet/Modbus) model with display
GMW95R	CO ₂ +T+RH	Digital (BACnet/Modbus) model
GMW95RD	CO ₂ +T+RH	Digital (BACnet/Modbus) model with display
GMW90	CO ₂ +T	Configurable analog/digital models
GMW90R	CO ₂ +T+RH	Configurable analog/digital models
		·

Performance CARBON DIOXIDE

Temperature sensor

CHINDOINDIONIDE	
Measurement range	0 5000 ppm
Accuracy	
+20 +30 °C (+ 68 + 86 °F)	\pm (30 ppm + 2 % of reading)
+10 +20 °C, +30 +40 °C	± (35 ppm + 2.7 % of reading)
(+50 +68 °F, +86 +104 °F)	
-5 +10 °C, +40 +55 °C	± (45 ppm + 3.8 % of reading)
(+23 +50 °F, +104 +131 °F)	
Stability in typical HVAC application	s Total accuracy at room
	temperature ±75 ppm at
600 ar	nd 1000 ppm incl. 5 years drift*
Carbon dioxide sensor	Vaisala CARBOCAP® GM10
TEMPERATURE	
Measurement range	-5 +55 °C (+23 +131 °F)
Accuracy	
+20 +30 °C (+68 +86 °F)	±0.5 °C (± 0.9 °F)
+10 +20 °C, +30 +40 °C	±0.6 °C (± 1.08 °F)
(+50 +68 °F, +86 +104 °F)	
-5 +10 °C, +40+55 °C	±0.8 °C (± 1.44 °F)
(+23 +50 °F, +104 +131 °F)	

RELATIVE HUMIDITY Measurement range 0 ... 95 %RH Accuracy

Digital temperature sensor

Temperature range	+10 +40 °C (+50 +104 °F)
0 60 %RH	±2.5 %RH
60 80 %RH	±3.0 %RH
80 95 %RH	±4.0 %RH
Temperature range	-5 +10 °C, +40 + 55 °C
	(+23 +50 °F, +104 +131 °F)

0 60 %RH	±3.5 %RH
60 80 %RH	±4.0 %RH
80 95 %RH	±5.0 %RH

Stability in typical HVAC applications ±0.5 %RH/year Humidity sensor Vaisala HUMICAP® 180R

Operating Environment

Operating temperature range	-5 +55 °C (+23 +131 °F)
Operating humidity range	0 95 %RH
	Dewpoint $<$ 30 °C (+86 °F)
Storage temperature range	-30 +60 °C (-22 +140 °F)
Electromagnetic compliance	EN61326-1, Industrial Environment

Spare Parts and Accessories

CO ₂ module	GM10SP
Temperature Module (CO ₂ +T models)	TM10SP
Humidity and Temperature Module	
(CO ₂ +T+RH models)	HTM10SP
Decorative cover set (10 pcs.)	236285
Connection cable for HM70 hand-held meter	219980
USB cable for PC connection	219690

Mechanics

IP class	IP30
Standard housing color	White (RAL9003*)
Housing material	ABS/PC, UL-V0 approved
Output connector	Screw terminals
	max. wire size 2 mm ² (AWG14)
Service port connector	4-pin M8
Weight	163 g

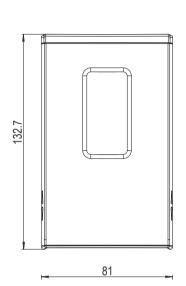
^{*}RAL code is only indicative with potential small variations in color shade


Inputs and Outputs	
Supply voltage	18 35 VDC, 24 VAC ± 20% 50/60 Hz
Current output models	
Outputs 0/420	mA, 2 and 3 channel models available
Loop resistance	0600 Ω
Power consumption	<2W
Voltage output models	
Outputs 05/1	0 V, 2 and 3 channel models available
Load resistance	$10 \ k\Omega$ min.
Power consumption	<1W
Default analog scales	
CO_2	02000 ppm
T	-5+55°C
RH	0100 %RH
Digital models	
Power consumption	<1.5W
Output type	RS-485 (galvanic isolation, 1.5 kV)
RS-485 end of line termina	tion Enable with jumper, 120Ω
Supported protocols	Selectable by DIP switch
BACnet MS/TP	
Operating mode	Selectable Master/Slave
Address range, ma	ster mode 0 127
Address range, slav	
Modbus RTU	
Address range	0 247
Service port	RS-485 line for temporary service use

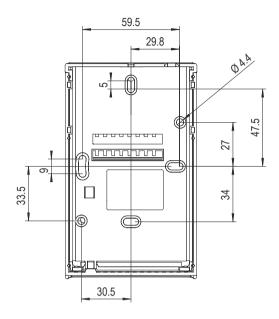
^{*}Complies with CEC-400-2008-001-CMF

Dimensions

Dimensions in mm









上海博众测量技术有限公司

Bodhi (Shanghai) measurement technology Co.,Ltd. NO.32,ShuPing Road,JiadingDistrict,ZIP201808, Shanghai R.P.China

TEL: 0086 21 6630 8161/62/63 FAX: 0086 21 6630 8167

Ref. B211296EN-D © Vaisala 2015
This material is subject to copyright protection, with all copyrights retained by Vaisala and its individual partners. All rights reserved. Any logos and/or product names are trademarks of Vaisala or its individual partners. The reproduction, transfer, distribution or storage of information contained in this brochure in any form without the prior written consent of Vaisala is strictly prohibited. All specifications — technical included — are subject to change without notice.